



H89-Z67 Board



H89 booting CP/M from the Z67-IDE board






Z67-IDE board







External Enclosure




Top View



Power LED connection




R/W LED connection



With a smaller cable



Bottom holes; just 3 needed!



54 inches cable works fine at 2/4 MHz.



Rear cut to take 40 pin cable out